On the Trapline Worksheet

Instructions

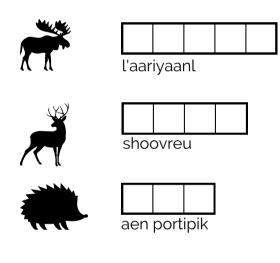
- Play in pairs, and mark your animals on the trapline. The number of squares for each animal is on the right-hand side of the worksheet. For example, a l'aariyaanl is five squares.
- Take turns with your partner identifying grid squares—Mark where you spot your partner's animals. The goal is to catch them all! Say "trapped" or "missed" to identify if your partner names a marked square on your grid.

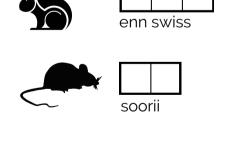
10

5

6

Partner A







On the Trapline Worksheet

Instructions

- Play in pairs, mark your animals on the trapline. The number of squares for each animal is on the right-hand side of the worksheet. For example, a aen noor is five squares.
- Take turns with your partner identifying grid squares—Mark where you spot your partner's animals. The goal is to catch them all! Say "trapped" or "missed to identify if your partner names a marked square on your grid.


Partner A

Α	ty.		40							
В			.3							
С	24	20 - 30 40 - 50	35			15				
D										
Е	60	60 95	10	1				100		
F	550	· y · · · · · · · · · · · · · · · · · ·								
G	A.A.	8.4								
Н			95			95				
1										
J	55 55		W 100							
	1	2	3	4	5	6	7	8	9	10





Partner B











On the Trapline Worksheet

Instructions

- Play in pairs, mark your animals on the trapline. The number of squares for each animal is on the right-hand side of the worksheet. For example, a lii bufloo is five squares.
- Take turns with your partner identifying grid squares—Mark where you spot your partner's animals. The goal is to catch them all! Say "trapped" or "missed to identify if your partner names a marked square on your grid.

Partner A

Α	Ly									
В	8.5	8.2 3.8								
O	ik Re		- 55 95							
О										
Е	60	60 95	90	100				100		
F	· y	· y · · · · · · · · · · · · · · · · · ·								
G	2.5	8.4								
Н		20	15			15			3.	
1										
J	8		10							
	1	2	3	4	5	6	7	8	9	10

